
Stewards of the Environment $^{\scriptscriptstyle{\mathsf{TM}}}$



2023 WATER QUALITY REPORT

IN THIS REPORT

3-4 Water Quality Table

- 5 Monitoring Unregulated Contaminants
- 6 Your Health Is Our Priority
- 7 Lead in Drinking Water: The Facts
- 8 Water Protection and Conservation
- **Glossary**

Este informe contiene información importante sobre su agua potable. Pida a alguien que lo traduzca para usted, o hable con alguien que lo entienda.

Letter from the President



Donald J. Morrissey Aquarion President

Dear Aquarion Customer:

I am pleased to share that in 2023 Aquarion Water Company continued its commitment in delivering high-quality water to our valued customers. Over 174,000 tests conducted across our water systems confirmed that our water consistently meets or surpasses both state and federal water quality standards.

In 2024, the U.S. Environmental Protection Agency (EPA) is expected to announce new maximum contaminant standards for perfluoroalkyl and polyfluoroalkyl substances (PFAS) levels for public water systems. Aquarion has been working hard planning for the investment that will be required to comply with these new regulations. To keep customer rates affordable, Aquarion is seeking federal and state funding in addition to pursuing settlements with the companies that manufactured these chemicals.

As part of the Lead and Copper Rule Revisions (LCRR), we are also developing an inventory of Aquarion-owned and customer-owned service lines to identify lead service lines in our service area. This inventory marks the initial phase of our efforts to eliminate any lead service lines in our water systems.

Lastly, thank you for your ongoing commitment to water conservation. Given the unpredictable shifts in precipitation, last year's abnormally wet weather could well be replaced by drier weather this year. For some helpful conservation tips, please check out page 8 in this report or visit www.aquarionwater.com/conserve.

With Appreciation,

Donald J. Morrissey



Questions About Your Water Quality Report?

Customers who have questions about water quality should call us at 800-832-2373.

For discolored water, service problems or after-hours emergencies, or to participate in a public meeting, call **800-732-9678**.

Customers may also email us at waterquality@aquarionwater.com, or visit www.aquarionwater.com.

Connecticut Department of Public Health Drinking Water Section: 860-509-7333 or www.ct.gov/dph.

U.S. Environmental Protection Agency's Safe Drinking Water Hotline: 800-426-4791 or www.epa.gov/safewater.

Water Quality Table

Your water has been tested for more than 100 compounds that are important to public health. Only 15 of these were detected, all of which were below the amounts allowed by state and federal law. Most of these compounds are naturally occurring. Monitoring frequency varies from daily to once every nine years per EPA regulation, depending on the parameter. Our testing encompasses the full range of regulated inorganic, organic and radiological compounds, and microbiological and physical parameters. Results shown here are for detected compounds only.

SUBSTANCE (Units of Measure)	LIKELY SOURCE	MCLG	MCL	COMPLIANCE	TEST DATE	AVERAGE	RANGE	
INORGANIC COMPOUNDS								
Barium (ppm)	Erosion of natural deposits	2	2	YES	2021	0.390	0.29 - 0.46	
Copper (ppm)	Corrosion of household plumbing systems	1.3	AL = 1.3	YES	2022	0.53*		
Fluoride (ppm)	Erosion of natural deposits	4.0	4.0	YES	2023	0.68	ND < 0.10 - 1.40	
Lead (ppb)	Corrosion of household plumbing systems	0	AL = 15	YES	2022	ND < 1**		
Nickel (ppm)	Erosion of natural deposits	0.1	0.1	YES	2021	0.001	ND < 0.001 - 0.002	
Nitrate (ppm)	Runoff from fertilizer use; leaching from septic tanks, sewage; erosion of natural deposits	10	10	YES	2023	1.766	1.283 - 2.162	
DISINFECTANT								

DISINFECTANT								
Chlorine (ppm)	Water additive to control microbes	MRDLG = 4	MRDL = 4	YES	2023	0.44	ND < 0.05 - 1.60	

ORGANIC COMPOUNDS									
Haloacetic Acids 5 (ppb)	By-product of drinking water chlorination	NA	60	YES	2023	4+	1 - 4		
Total Trihalomethanes (ppb)	By-product of drinking water chlorination	NA	80	YES	2023	20+	4 - 23		

SUBSTANCE (Units of Measure)	LIKELY SOURCE	MCLG	MCL	COMPLIANCE	TEST DATE	AVERAGE	RANGE
STATE-REQUIRED TESTING — PHYSICAL CHARACTERISTICS^							
Color (CU)	Natural organic matter such as decaying leaves; naturally occurring iron and manganese	NA	15	YES	2023	1	1 - 5
рН	Naturally occurring	NA	6.4 - 10.0	YES	2023	7.8	7.2 - 8.4
Turbidity (NTU)	Sediment particles; naturally occuring iron and manganese; soil runoff	NA	5	YES	2023	0.17	0.05 - 2.80

STATE-REQUIRED TESTING — INORGANIC COMPOUNDS								
Chloride (ppm)	Naturally present in the environment	NA	250	YES	2021	141	129 - 155	
Sodium (ppm)	Use of road salt; naturally present in the environment	NA	NL = 28	NA	2021	61.1	59.5 - 62.5	
Sulfate (ppm)	Naturally present in the environment	NA	SMCL = 250	NA	2021	16.9	9.0 - 26.5	

- 90th percentile value in copper monitoring. Result is representative of customer sampling stagnant water. No locations exceeded the action level for copper. Highest 90th percentile value shown.
- 90th percentile value in lead monitoring. Result is representative of customer sampling stagnant water. No locations exceeded the action level for lead. Highest 90th percentile value shown.
- Measured at representative locations within the distribution system.
- Value is the highest locational annual average of quarterly measurements for disinfection byproducts in the distribution system. Values in the range are individual measurements.

HEALTH EFFECTS

Sodium: If you have been placed on a sodium-restricted diet, please inform your physician that our water may contain as much as 62.5 ppm of sodium.

Other Monitored Substances

Hardness in Your System

Hardness is a measure of naturally-occurring minerals, like calcium and magnesium, dissolved in the water. Hardness does not have any negative health effects, so it is not regulated by the EPA or the Connecticut Department of Public Health (CTDPH). These minerals can create a buildup on fixtures and appliances. Please refer to fixture and appliance manufacturer recommendations on addressing buildup.

HARDNESS (gpg)								
TEST DATE	2023							
AVERAGE	15							
RANGE	12 - 18							
SOURCE	Erosion of natural deposits							



Monitoring Unregulated Contaminants – EPA Required Monitoring

As required by EPA, our water system has sampled for a series of unregulated contaminants. Unregulated contaminants are those that don't yet have a drinking water standard set by EPA. The purpose of monitoring for these contaminants is to help EPA decide whether the contaminants should have a public health protection standard. For additional information about these unregulated contaminants, please contact our Water Quality Department at 800-832-2373 or visit EPA's UCMR website at epa.gov/dwucmr.

SUBSTANCE (Units	of Measure)	DETE	ECTED LEVEL	
UNREGULATED CONTAMINANTS	TEST DATE	AVERAGE	RANGE	SOURCE OF CONTAMINANT
PFOA (ppt)	2023	2.5	ND < 2 - 5.2	Discharges and
PFOS (ppt)	2023	3.3	ND < 2 - 6.8	emissions from industrial sources;
PFBA (ppt)	2023	3	ND < 2 - 6.4	manufacturing and use of consumer
Lithium (ppb)	2023	ND < 9	ND < 9 - 12	products.

Monitoring Unregulated Contaminants – Additional Aquarion Voluntary Monitoring

Unregulated contaminants are elements that currently have no health standards assigned for drinking water. This table shows only the additional compounds detected in your system from our voluntary monitoring.

SUBSTANCE (Units	of Measure)	DETE	CTED LEVEL	
UNREGULATED CONTAMINANTS	TEST DATE	AVERAGE	RANGE	SOURCE OF CONTAMINANT
PFHxS (ppt)	2023	ND < 2	ND < 2 - 2.3	Discharges and emissions from industrial sources;
PFBS (ppt)	2023	ND < 2	ND < 2 - 2.7	manufacturing and use of consumer products.

Your Health Is Our Priority

Drinking water, including bottled water, may reasonably be expected to contain at least small amounts of some contaminants. The presence of contaminants does not necessarily indicate that the water poses a health risk. More information about contaminants and potential health effects can be obtained by calling the EPA's Safe Drinking Water Hotline at 800-426-4791.

Here is some additional information of interest about Aquarion's drinking water.

Where Does Your Water Come From?

Your water is collected in wells, treated, and delivered to you through an extensive underground piping system. The Plainville System supply is well water drawn from four wells in the Woodford and Johnson Avenue aquifers. It serves about 13,300 people in Plainville, Southington and Farmington and has an average customer demand of 1.5 million gallons of water per day.

How Is Your Water Treated?

Well water is filtered naturally underground. All the wells are disinfected, fluoridated, and further treated to protect the distribution system. In December 2023, hardness treatment was installed at the Woodford wells source to bring the hardness level in align with the Johnson Avenue wells source.

Cryptosporidium

The EPA requires public water systems that use surface water sources to monitor for Cryptosporidium. This is a microbial pathogen found in lakes and rivers throughout the U.S. that can cause gastrointestinal illness if consumed. Aquarion continues to meet or exceed state and federal health and treatment standards. In addition, there are no reported cases of waterborne disease due to Cryptosporidium in Aquarion Water Company's drinking water.

Source Water Assessment Report

CTDPH states in its Source Water Assessment Report that the public drinking water sources in the Plainville System have a high susceptibility to potential contamination. To read the CTDPH report, visit ct.gov/dph.

Copper

Copper is an essential nutrient, but some people who drink water containing copper in excess of the action level* over a relatively short period of time could experience gastrointestinal distress. Some people who drink water containing copper in excess of the action level over many years could suffer liver or kidney damage. People with Wilson's Disease should consult their doctor.

Major sources of copper in drinking water include corrosion of household plumbing systems and erosion of natural deposits.

* The concentration of a contaminant which, if exceeded, triggers treatment or other requirements which a water system must follow.

Immuno-Compromised

People

Some people may be more vulnerable to contaminants in drinking water than the general population. Immuno-compromised people such as those with cancer undergoing chemotherapy, people who have undergone organ transplants, people with HIV/AIDS or other immune system disorders, some elderly, and infants can be particularly at risk from infections. These people should seek advice about drinking water from their health-care providers. EPA/Centers for Disease Control and Protection guidelines on appropriate means to lessen the risk of infection by Cryptosporidium and other microbial contaminants are available from the Safe Drinking Water Hotline 800-426-4791.

Lead in Drinking Water: The Facts

The EPA and CTDPH have established extensive regulations for water utilities to follow regarding lead. If lead is present in drinking water, it can cause numerous harmful effects on a person's health. The EPA has determined there is no safe level of lead.

Aquarion maintains a regular schedule for lead monitoring.

Health Effects

Lead is especially harmful for infants and young children, causing developmental delays, learning difficulties, irritability, loss of appetite, weight loss, sluggishness, fatigue, abdominal pain, vomiting, constipation and hearing loss.

Effects on adults may include high blood pressure, abdominal pain, constipation, joint pains, muscle pain, decline in mental functions such as abstract thinking and focus, numb or painful extremities, headache, memory loss, mood disorders, fertility issues in men, and miscarriage or premature birth in pregnant women.

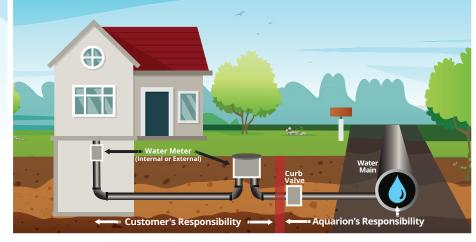
The EPA's Advice

If present, elevated levels of lead can cause serious health problems, especially for pregnant women and young children. Lead in drinking water comes primarily from materials and components associated with service lines and home plumbing. Aquarion Water Company is responsible for providing high-quality drinking water, but cannot control the variety of materials used in plumbing components.

Customers can minimize the potential for lead exposure when water has been sitting for several hours by running the tap for 3 to 5 minutes before using water for drinking or cooking. If you are concerned about lead in your water, you may wish to have your water tested.

What to Do About Lead in a Service Line

A service line is the pipe that connects a customer's premises to Aquarion's water main in the street (see diagram on page). Homes built before 1986 may have lead service lines (with a few exceptions, most were installed in homes built before 1930), and those built before 1986 may have lead solder and brass fittings (which may have a lead content).



Customer and Aquarion responsibilities shown are representative for most customers.

A lead service line can be the primary source of lead in your drinking water, because there is a much greater surface area where lead contacts the water, compared to lead-soldered pipe joints and leaded brass fixtures. If your house or other structure was built prior to 1988, you should check the service line where it enters the wall of your basement to see if it is made of lead. If it is a lead line, contact Aquarion at 800-732-9678 for advice on replacing it.

This will help reduce your potential exposure to lead in drinking water.

Other Precautions You Can Take

There are other ways to reduce the risk of lead exposure from your water pipes:

- If you have not used any of your faucets for a number of hours (for example, overnight or while you are at work), run the water for 3 to 5 minutes. This will bring in fresh water from our water main, which contains no lead.
- Always use cold water for drinking, cooking and preparing baby formula.
- Periodically remove and clean the faucet screens/aerators. While doing so, run the tap to eliminate debris.

Aquarion offers more detailed information on lead in drinking water and how to minimize exposure on our website at www.aquarionwater.com/learnaboutlead. You also can call the Safe Drinking Water Hotline at 800-426-4791 or go to www.epa.gov/safewater/lead.

Water Protection and Conservation

How Aquarion Protects Your Drinking Water

Aquarion Water Company is committed to providing the highest quality water to our customers.

Toward that end, we conducted 174,119 water quality tests in 2023 across all our Connecticut systems, and we regularly inspect businesses, farms, homes and other sites that could affect our water supply.

Here are some examples of pollutants that may wash into surface water or seep into groundwater:

- Microbial contaminants from septic systems
- Inorganic contaminants such as road salt or metals
- Pesticides and herbicides from residential uses
- Organic chemical contaminants, including synthetic and volatile organic chemicals



You Can Protect Water Too:

- Ensure that your septic system works correctly
- Use chemicals and pesticides sparingly
- Dispose of waste chemicals and used motor oil properly
- Report illegal dumping, chemical spills or other polluting activities to the state Department of Energy and Environmental Protection's 24-hour hotline at 860-424-3338, call Aquarion at 800-732-9678, or call your local police

Conservation

By reducing water consumption,
Aquarion customers have made
outstanding progress in ensuring that
our area has enough water, no matter
what the skies deliver. Many thanks
to all the customers who cut back on
outdoor sprinkler irrigation and other
uses, helping to save approximately
5 billion gallons of water across our
systems over the last six years. There's
still more to do, though. Here are
some easy tips on what everyone
can do to conserve the supply of this
irreplaceable resource:

Reduce excessive irrigation

Use a WaterSense labeled smart irrigation controller that adjust watering schedules based on weather conditions, soil moisture levels, and plant requirements.

Rely more on the sky

Put a rain barrel under a down-spout to capture rainwater for your garden.

Forget fertilizing

Many use salts that make your lawn less drought-resistant.



Apply mulch

Adding a layer of mulch around your plants helps retain moisture, reducing the need to water as often.

Remedy a leaky toilet

Watch our step-by-step video at www.aquarionwater.com about finding and fixing leaks. Better yet, upgrade to a new, WaterSense labeled model to save three or more gallons with every flush.

For more tips, visit www.aquarionwater.com/conserve.











Glossary These terms may appear in your report.

Definitions

- <- Less than
- > Greater than

90th Percentile - Out of every 10 homes sampled, 9 were at or below this level. This number is compared to the action level to determine lead and copper compliance.

AL - Action Level: The concentration of a contaminant which, if exceeded, triggers treatment or other requirements which a water system must follow.

CU - Color Units

gpg - grains per gallon

MCL - Maximum Contaminant Level: The highest level of a contaminant that is allowed in drinking water. MCLs are set as close to the MCLGs

as feasible using the best available treatment technology.

MCLG - Maximum Contaminant **Level Goal:** The level of a contaminant in drinking water below which there is no known or expected risk to health. MCLGs allow for a margin of safety.

MRDL - Maximum Residual **Disinfectant Level:** The highest level of a disinfectant allowed in drinking water. There is convincing evidence that addition of a disinfectant is necessary for control of microbial contaminants.

MRDLG - Maximum Residual **Disinfectant Level Goal:** The level of a drinking water disinfectant below which there is no known or expected risk to health. MRDLGs do not reflect the benefits of the use of disinfectants to control microbial contamination.

NA - Not Applicable

ND - Not Detected

NL - State of Connecticut customer notification level

NTU - Nephelometric Turbidity Units, a measure of the presence of particles. Low turbidity is an indicator of highquality water.

pCi/L - picocuries per liter


ppb - parts per billion, or micrograms per liter (ug/L)

ppm - parts per million, or milligrams per liter (mg/L)

ppt - parts per trillion, or nanograms per liter (ng/L)

SMCL - Secondary Maximum **Contaminant Level**

TT - Treatment Technique: A required process intended to reduce the level of a contaminant in drinking water.





MYSTIC AQUARIUM







Diversity Film Series

FREE Admission Tickets

Be sure to take advantage of the special 2-for-1 ticket deals and other offers that Aquarion has arranged for its customers at great Connecticut attractions. Learn more at www.aguarionwater.com/freetickets.